

# Nottingham and Nottinghamshire Integrated Care System

# Health Inequalities Strategy 2020-2024

### 7 October 2020 v1.8

Please cite 'this work has been informed by the Nottingham and Nottinghamshire ICS' when referencing this strategy or approaches used. This information has been placed in the public domain in order to benefit patients across the country as we believe the experience and approach may be useful for others, however we request that acknowledgement to the work in Nottinghamshire is made and referenced in all materials. This helps us to understand the wider impact benefits of our programme.





### **Foreword**

Across Nottingham and Nottinghamshire there are more people living longer in ill health, unprecedented levels of demand for care and support, workforce shortages and considerable funding constraints. Combined these factors continue to place an ever-increasing strain on the local health and care system and looking to continue to do more and more of the same each year is not sustainable.

In response to this the leaders of our local health and care system have come together to develop a five-year strategic plan, underpinned by the ICS Clinical and Community Services Strategy, that sets out a shared vision to 'both increase the duration of people's lives and to improve those additional years, allowing people to live longer, happier, healthier and more independently into their old age'. Delivery of this vision will be characterised by moving from a health and care system that is often siloed and reactive in nature to one where all partners are focused on the entire spectrum of interventions from prevention and promotion to health protection, diagnosis, treatment and care – and integrates and balances action between them.



Dr Andy Haynes
ICS Executive Lead

### **Addressing Health Inequalities**

Health inequalities are the unjust differences in health experienced by different groups of people. In **Nottingham & Nottinghamshire today there is a significant gap in healthy life expectancy between the most and least affluent areas of the country**.

Closing this gap is one of the biggest challenges we face, this about much more than access and quality of health and care services given wider determinants contribute 80% towards health outcomes. Health actions are necessary but not sufficient and this strategy covers a wide range of issues which affect our health and wellbeing including employment, education, our living situation and relationships.

To successfully address health inequalities we need to:

- Increase our understanding around health inequalities and our local population
- Promote ways of working across ICS partners, key stakeholders and communities most likely to reduce health inequalities
- Provide system outcomes which are key to reducing inequalities in health and well being

This strategy is designed to help establish a shared commitment and vision for addressing health inequalities across the health & care system. The strategy recognises the impact of COVID-19 (direct and indirect), and it supports the ICS Clinical and Community Services Strategy and the five year strategic plan. As recovery plans become clearer and have an impact on existing organisations' strategies, the strategy will iterate to reflect those changes.



Dr John Brewin
Chief Executive of
Nottinghamshire
Healthcare NHS
Foundation Trust
&
ICS Lead for
Health Inequalities





### If we get this right how will it feel for people

As a citizen living in Nottingham and Nottinghamshire this means:

- We will not worsen health inequalities; we will work to reduce them.
- We will support our population by providing them with the skills, training and tools to access digitally enabled health and care services in order to empower and enable them to manage their health and care and reduce health inequalities and social isolation (supported by digital inclusion programme)
- We will listen and engage with communities who need most support, deepening partnerships with community and voluntary sector.

As a **person receiving support** from our health and care system:

- Health and care services are accessible for all, particularly those at risk of exclusion because of personal, economic or social factors.
- We will improve how we proactively identify the health and care needs of our population in order to identify and put in place support and treatment that our population need in order to stay well.
- We will accelerate preventative programmes which proactively engage those at greatest risk of poor health outcomes.

As a **person working** in our health and care system:

- Health and care staff are valued and supported to maintain wellbeing and so deliver high quality care in all settings.
- We will strengthen leadership and accountability, with a named executive board member responsible for tackling inequalities in place in every ICS partner, alongside actions to increase the diversity of senior leaders.
- We will provide the people involved in providing health and care with the information and tools to understand and respond to health inequalities.

Our vision for health inequalities is that everyone has the same opportunity to lead a healthy life no matter where they live or who they are and that our front line professionals are valued and supported to deliver high quality care.





### The context for this strategy

#### Overview

Our health and care partners across Nottingham and Nottinghamshire came together in 2016 in a Sustainability and Transformation Partnership (STP) with the collective goal of improving the quality and sustainability of health and care services.

This collaboration subsequently evolved into an Integrated Care System (ICS) in 2018 focussed on becoming a fully population health focused health and care system — a system where all partners are focused on the entire spectrum of interventions, from prevention and promotion to health protection, diagnosis, treatment and care; and integrates and balances action between them.



ICS members include:

- Nottingham City Council
- Nottinghamshire County Council
- City Care
- Nottingham and Nottinghamshire CCG
- Nottingham University Hospitals NHS Trust
- Sherwood Forest NHS Foundation Trust
- Nottingham Healthcare NHS Foundation Trust

The ICS covers a diverse population of over 1 million people living in the City of Nottingham (332,000) and Nottinghamshire County (764,700), however this does not include the residents of Bassetlaw as they are part of the South Yorkshire and Bassetlaw health care system

#### Challenges to be addressed

The key challenges faced and therefore to be addressed by the Nottingham and Nottinghamshire Integrated Care System can be grouped into three categories, that have a reinforcing effect on each other: the health and wellbeing of the population, the provision of services and the effective utilisation of health and care system resources.

### Health and Wellbeing


- More people are living longer in ill health
- Deprived communities and certain groups of people have greatest exposure to factors that impact adversely on health
- COVID-19 has had a disproportionate impact which has widened the health inequalities gap

#### Service Provision

- Current health & care services have been set up to help sick people get well, often in a hospital setting
- Do not routinely and systematically identify and support people with ongoing needs
- Inequity of access to services (including digital and virtual services) has widened the health inequalities gap

#### Resource Utilisation

- Increasing vacancies in health and care workforce
- Ageing estate with high level of backlog maintenance
- Significant financial deficit forecast over next 5yrs, underpinned by recurrent deficit, non-delivery of savings plans and increasing activity/demand
- Resource allocation does not reflect population health need







### Inequalities and the wider determinants of health

#### What are health inequalities?

To address the challenges we face as a health and care system and deliver our overall vision, through our 5-year ICS Strategic Plan we have identified five priorities, one of which is 'Prevention, Inequalities and the Wider Determinants of Health'

Health inequalities are ultimately about avoidable differences in the status of people's health. But the term is also commonly used to refer to differences in the care that people receive and the opportunities that they have to lead healthy lives, both of which can contribute to their health status. Health inequalities can therefore involve differences in:

- Health status, for example, life expectancy and prevalence of health conditions;
- Access to care, for example, availability of treatments;
- Quality and experience of care, for example, levels of patient satisfaction;
- Behavioural risks to health, for example, smoking rates; and
- Wider determinants of health, for example, quality of housing.

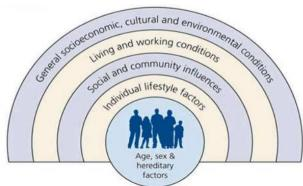
### ICS Vision (Strategic Plan 2019-24)

We seek to both increase the duration of people's lives and to improve those additional years, allowing people to live longer, happier, healthier and more independently into their old age

#### What affects health and wellbeing

Access to and quality of health care services contribute to overall health outcomes and health inequalities. However, this is relatively small compared to what are known as the wider determinants of health. These include:

- Personal characteristics age, gender, ethnicity
- Individual lifestyle factors smoking, alcohol consumption, diet, physical activity
- Social and community influences includes family and wider social circles
- Living and working conditions access and opportunities in relation to jobs, housing, education and welfare services
- General socioeconomic, cultural and environmental conditions factors such as disposable income, taxation and availability of work



The purpose of this strategy is to provide an over-arching framework for the ICS and its constituent members for addressing health inequalities and the wider determinants of health.





### Where are we starting from?

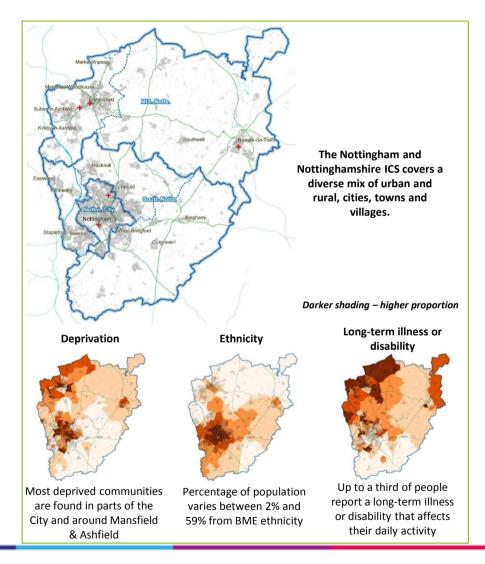
We fully recognise that access to and quality of health care services is only a small contributor to overall health outcomes.



**Deprivation** is a key driver of illness and ill health. It is our deprived communities that often have the greatest exposure to a range of factors that impact adversely on the health of individuals, families and communities, including fuel poverty, poor housing, higher unemployment and low paid jobs, lower educational attainment and poorer access to services. Lifestyle risk factors such as smoking, physical inactivity and poor diet, area also often most prevalent in these communities.

**Ethnicity** is also a key factor in health risks and behaviours, for example smoking is more common in mixed-ethnicity and white populations and some diseases are more prevalent in some ethnic groups.

Mental health and learning disability inequalities are also often linked with wider cultural and societal systems of disadvantage which impact a person's wellbeing, including (but not limited to) adverse childhood experiences, stigma, discrimination and housing security.

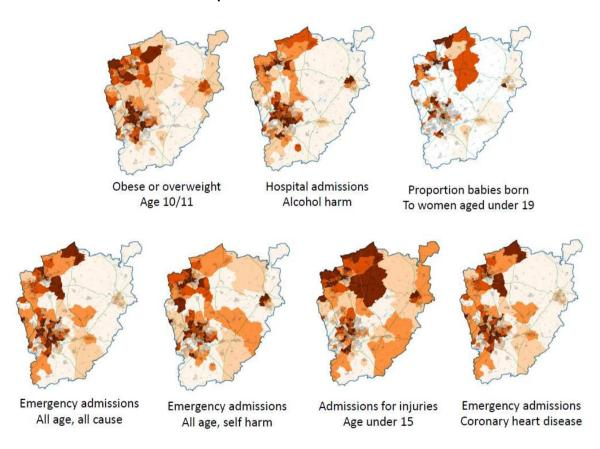




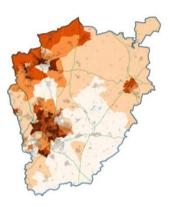


### Where are we starting from?

Lots of indicators show a similar pattern...



Many health and healthcare usage indicators are worse in areas with higher deprivation



Darker shading – higher proportion live in most deprived areas

This influences how long people live (life expectancy) and how much of their lives people spend in ill-health (healthy life expectancy)





### Where are we starting from?

#### Life Expectancy

Life expectancy is a measure of the average number of years somebody born in an area is expected to live. Life expectancy at birth for females in Nottingham City and Nottinghamshire is 81.1 and 81.9 years respectively, and for males 77.0 years and 78.5 years.

One way in which health inequalities can be measured is by comparing the gap in life expectancy between the most deprived and least deprived areas. In Nottingham City this is 12.8 years for females and 11.9 for males, in Nottinghamshire it is 14.4 for males and 14.9 for females.

Cancer, Circulatory and Respiratory disease are the greatest contributors to the overall life expectancy gap between the most and least deprived. For females these contribute to c.55% of the life expectancy gap between the most and least deprived areas, and for males c.65%.

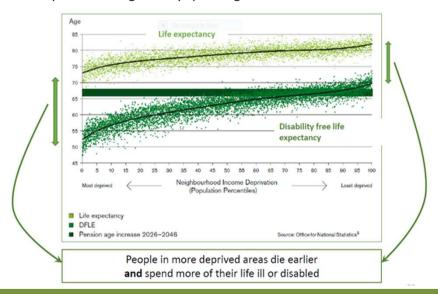


#### **Healthy Life Expectancy**

Healthy life expectancy is another important measure for understanding health inequalities. The gap between healthy life expectancy and life expectancy gives an indicator of morbidity, i.e. the amount of time somebody spends living in ill health and requires care support.

In Nottingham City on average the amount of time spent living in ill health is 26.0 years for females and 19.5 for males. For Nottinghamshire it is 20.5 years for females and 18 years for males.

However, we know this varies between geographies with people living in more deprived areas generally spending more of their life in ill health.



We must tackle the inequalities that exist across our ICS by focusing on those people and conditions that have the greatest impact







### The impact of COVID-19 on health inequalities

#### The likely impact of COVID-19 on inequalities?

Prior to the COVID-19 pandemic there were stark inequalities in the social determinants of health, risk factors, health care provision and clinical outcomes across socio-economic, disadvantaged and inclusion health groups.

COVID-19 has exacerbated these inequalities and substantially increased them in both the short and long term. The likely higher COVID-19 mortality in deprived communities is likely to be compounded by subsequent worsening of ill health and pre-mature mortality due to economic and social impacts of the pandemic.

There are several different mechanisms by which COVID-19 may increase inequalities including:

- 1. Direct impact of COVID-19
  - Disproportionally higher infection in more deprived areas
  - Disproportionate long-term impact in survivors
- 2. Indirect: Health & Care Services
  - Services reduced or stopped as a result of COVID-19 response
  - Access to services:
    - Change in access
    - Fear of accessing services
    - Ability to access e.g. digital, virtual
- 3. Indirect: Wider Determinants
  - Reduced agency (e.g. housing, social)
  - Unemployment / economic downturn
  - Education and school closures
  - Mental Health (impact of COVID-19, isolation and lockdown)

### **Groups disproportionally impacted by COVID-19**

Certain groups have been identified as being disproportionality impacted by the COVID-19 pandemic.

5. Mental health & Learning Disabilities

#### 1. Black, Asian and minority ethnic (BAME) groups

People in black, Asian and minority ethnic groups are twice as likely to be living in poverty and are more likely to be employed in a key worker role or experiencing housing deprivation.

#### 2. Disadvantaged communities

People facing greater socio-economic disadvantage risk greater exposure to the virus; for example, as key workers or through crowded housing conditions. These groups are also more likely to be in poorer health to begin with (such as respiratory conditions or heart disease) and therefore more severe symptoms and hospitalisation.

### 3. Vulnerable groups

People who belong to inclusion health groups face marginalisation or social exclusion, and subsequently poor health, directly because of a certain characteristic or experience: rough sleepers, people in temporary accommodation, Gypsy/Roma/Traveller communities, migrant worker, people recently released from prison, people with learning disabilities and autism, people with severe mental illness

### 4. Frailty and older people

People in this group are at far greater risk of worsening mental health: people living with mental health problems who access to services has been interrupted, people who live with both mental health problems and long term

We must address the widening health inequalities as a result of COVID-19 by focusing on these groups





### What is the basis of our Health Inequalities Strategy?



Metrics

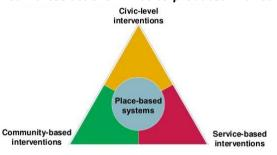
Define metrics (process, output & outcome) and data sets that will inform and identify where health inequalities exist across our prioritised groups for action *and monitor* 

1. BAME Population 2. Disadvantaged Communities 3. Vulnerable Groups 4. Frailty & Older People 5. Mental Health & Learning Disabilities

\_\_\_\_\_

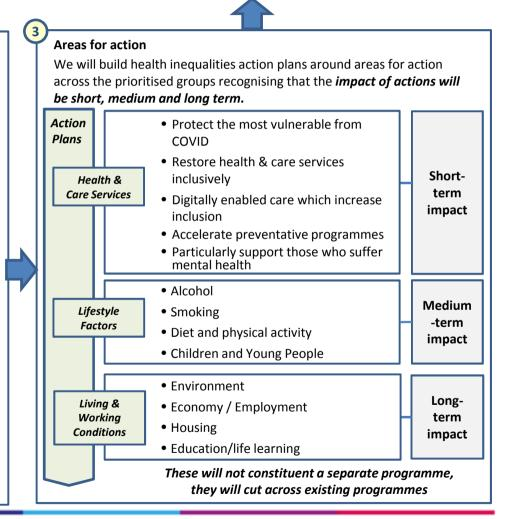
#### **Population Intervention Triangle (PIT)**

We have adopted the Population Intervention Triangle to guide and shape the specific actions to address the health inequalities identified and defined – *these actions will be co-produced with our communities*.



This model brings together important elements of **effective place-based** working *delivered through ICPs and neighbourhoods (PCNs)*:

- Civic-level interventions Policies, strategies, legislation and planning that act on the drivers of health inequalities, including the wider determinants – driven through the Health in All Policies approach and Health & Wellbeing Boards
- Service-based interventions Where interventions have the potential to generate population-level change, a graduated and targeted support to the populations in greatest need, who are not using those services to the best effect.
- Community-based interventions The main pillars are i) strengthening communities ii) volunteer and peer roles iii) collaborations and partnerships iv) access to community resource






### **Health Inequality Strategy Objectives - Health & Care Services**



Area for action	Strategic objectives – Short-term Impact	PIT	
		CI SBI	СВІ
Protect the most vulnerable from COVID-19	<ul> <li>Ensure plans for protecting people at greatest risk during the COVID-19 pandemic are regularly updated, including:</li> <li>Ensure people who may be clinically extremely vulnerable to COVID-19 infection are identified and supported to follow specific measures (e.g. shielding) when advised and to access restored services when required.</li> <li>Ensure plans set out how insight into different types of risk and wider vulnerability within communities will be improved, including through population health management and risk management approaches and deeper engagement, including carers.</li> <li>Ensuring information on risks &amp; prevention is accessible to all communities, including culturally competent campaigns.</li> <li>Using the benefits of ICPs to provide a place based approach allowing for proportionate universalism in supporting this group.</li> </ul>	✓	·
	<ul> <li>ICS constituent organisations/ICPs develop/deliver action plans following completion of COVID-19 risk assessments of staff.</li> <li>Directly supporting the resilience of the community and voluntary sector through a system wide approach and framework.</li> </ul>	✓	<b>√</b>
Restore health & care services inclusively	<ul> <li>Restore health &amp; care services inclusively so they are used by those in greatest need:</li> <li>Guided by performance monitoring of service use &amp; outcomes amongst those from the most deprived (20%) neighbourhoods and from BAME communities. Consideration will be given to how to expand the approach to those with a disability.</li> <li>Monitoring will compare service use and outcomes across emergency, outpatient and elective care including cancer referrals and waiting time activity.</li> <li>Ensure mandatory recording of ethnicity in clinical databases cited in specialised services specifications (by 31 March 2021)</li> </ul>	√ √ √	
Digitally enabled care which increase inclusion	<ul> <li>Ensure all ICS constituent organisations, no matter how people choose to interact with services, receive the same level of access, consistent advice and the same outcomes of care, by:         <ul> <li>Testing new care pathways are achieving a positive impact on health inequalities, starting with – 111 First; total triage in general practice; ;digitally enabled mental health; and virtual outpatients.</li> <li>Assessing empirically how the blend of different 'channels' of engagement (face-to-face, telephone, digital) has affected different population groups.</li> <li>Putting in place mitigations to address any issues.</li> </ul> </li> </ul>	✓ ✓	<b>√</b>
Accelerate preventative programmes	<ul> <li>Improve uptake of flu vaccination in underrepresented 'at risk' groups.</li> <li>Ensure care and support planning is continued - General Practice/PCNs/ICPs develop priority lists for preventative support and LTC management – priority groups for programmes such as obesity prevention, smoking cessation, alcohol misuse, cardiovascular, hypertension, diabetes and respiratory disease prevention should be engaged proactively.</li> <li>Ensure everyone with LD and SMI is identified on their register and annual health checks/follow ups are completed.</li> <li>Ensure the proportion of black and Asian women and those from the most deprived boroughs on continuity of carer pathways meets and preferably exceed the proportion of the population as a whole.</li> <li>Implement place-based communications strategy targeting groups most at risk to reduce delays in seeking care.</li> </ul>	✓ ✓ ✓ ✓	
Particularly support those who suffer mental ill-health	<ul> <li>Validate plans to deliver the system's mental health transformation and expansion programme, with a particular attention to advancing equalities in access, experience and outcomes for groups facing inequalities across different mental health pathways.</li> <li>Improve the quality and flow of mental health data to allow more robust monitoring of disproportionalities in access and experience and tale action where problems are identified.</li> </ul>	√ √	





### **Health Inequality Strategy objectives – Lifestyle Factors**



Area for	Strategic objectives – Medium-term Impact				
action		CI	SBI	СВІ	
Alcohol	Targeted Population Health Management (PHM) approach by ICPs and neighbourhoods (PCNS):				
	<ul> <li>Increase population understanding of risk and harm through IBA (identification and brief advice) and targeted communications campaigns, working with partners outside health and care e.g. police and fire</li> </ul>		✓	✓	
	<ul> <li>Strengthen communication links between ED and primary care, developing a system wide approach</li> </ul>		$\checkmark$	$\checkmark$	
	Case management approach to high volume service users		$\checkmark$	$\checkmark$	
	• Using PHM, recognise and support service change and a system wide approach to dual diagnosis due to the increasing risk of suicide, self-harm, mental ill health, domestic violence and increasing dependency on drug and alcohol		✓		
	<ul> <li>Alcohol Care Teams to support entry into appropriate care and treatment to align with and integrate with community services to ensure whole systems approach.</li> </ul>		<b>√</b>		
	<ul> <li>Employee Health and Wellbeing – all ICS partners will Include alcohol as a priority for employee health and wellbeing, building opportunities through the ICS HR and OD Collaborative.</li> </ul>	✓			
Smoking	Targeted Population Health Management (PHM) approach by ICPs and neighbourhoods (PCNS):				
_	<ul> <li>In the short term, to enhance the focus on prevention across the system recognising that those practicing unhealthy behaviours may have increased as a result of COVID19</li> </ul>		✓	✓	
	• Increase population understanding of risk and harm through VBA (very brief advice) and targeted communication campaigns		$\checkmark$	$\checkmark$	
	<ul> <li>Place based approach to resources, investing in actions to reduce the prevalence of smoking, with a particular focus on low income groups, experiencing poor mental health and maternity</li> </ul>	✓	<b>√</b>	✓	
	Provide an integrated smoking cessation service, moving to a hub and spoke model		✓		
	<ul> <li>For the longer term, actively monitoring changes in habits impacted by a recession and taking a system wide approach to respond accordingly i.e. impact of price on product choice/policies on illicit tobacco</li> </ul>	✓			
Diet and	Targeted Population Health Management (PHM) approach by ICPs and neighbourhoods (PCNS):				
physical activity	<ul> <li>With Public Health expand on planning at place level to focus on provision of services in areas with high obesity rates, deprivation and BAME communities, with an immediate focus on the impact of COVID-19 e.g. reduced physical activity</li> </ul>		✓	✓	
	<ul> <li>Support wider roll out of successful Active Nottinghamshire programmes (targeted approach)</li> </ul>		$\checkmark$	$\checkmark$	
	<ul> <li>Taking the Government strategy on obesity implement targeted communication campaigns</li> </ul>	$\checkmark$		$\checkmark$	
	<ul> <li>Recognising the importance of tier 3 services for obesity, through the Clinical Services Strategy co-produce and redesign the delivery of targeted weight management services from tiers 1 to 4 from the basis of the impact on health inequalities</li> </ul>		✓	✓	
	To continue to promote and support the Diabetes Prevention Programme		✓	$\checkmark$	
Children and young people	<ul> <li>Recognising the impact of COVID-19 for children and young people (school disruption and access to health &amp; care services), take a system wide approach in recognising and prioritising return to school and remobilising</li> </ul>	<b>√</b>			
	<ul> <li>Accessibility to services as part of restoration (this includes recognising the increased pressure on certain services due to increased demand as a result of COVID19), taking a planned approach across ICPs.</li> </ul>		✓		



### **Health Inequality Strategy objectives – Living and Working Conditions**



Area for action	Strategic objectives – Long-term Impact			
		CI	SBI	СВІ
Environment	<ul> <li>To support the strength of community assets through the system wide leadership and structures including ICPs and neighbourhoods (PCNs)</li> </ul>		✓	✓
	<ul> <li>To ensure that as a system actions are taken to maintain accessibility to health and care services by those who lack digital literacy or do not have the means to use digital resources (supported by Patient Facing Digital Strategy and ICS Digital Inclusion Programme)</li> </ul>		✓	✓
	<ul> <li>Explore opportunities of how the health and care system can manage it's lands and estates to support broader social, economic and environmental aims</li> </ul>	✓		
	System partners work together to support actions to improve air quality	$\checkmark$		
Economy/ Employment	<ul> <li>Work across the civic-service interface to ensure as much of the health and care spend is retained, to have secondary economic effects locally e.g. through procurement supply chains</li> </ul>	<b>√</b>	✓	
. ,	<ul> <li>Investment in the local labour market for service employment (e.g. work and skills provision - job fairs, recruitment and retention practices and apprenticeships)</li> </ul>	<b>√</b>		
	Civic-service public health and NHS supported healthy workforce initiatives across the system			
	<ul> <li>Target actions directly in response to a recession and the impact on health inequalities - take a PHM approach to a framework that allows to monitor risks in order to take action at an early stage (increased tobacco use increases tobacco-related poverty, further exacerbating the impact of the recession on low income families); job losses and economic instability may lead to overweight and obesity increases)</li> </ul>	✓	✓	✓
Housing	To identify and commit to actions that further provide for safe homes and are targeted to areas of highest need	<b>√</b>	✓	<b>√</b>
	• Supporting actions that help to keep people in their homes at a time of financial insecurity and increasing unemployment		1	
	• As a system, provide support to community assets that are essential services for people in their own homes		•	
	Social housing embedded as part of integrated discharge approach		٧,	
			✓	
Education / Life Learning	<ul> <li>All partners to record data relevant to health inequalities i.e. ethnicity, such that as a system have a greater awareness of the monitoring and impact on health inequalities</li> </ul>		✓	
	<ul> <li>The system (including ICPs and neighbourhoods) will work with partners outside of health and care to develop plans to work together to support:</li> </ul>	<b>√</b>	✓	✓
	Giving every child the best start in life			
	<ul> <li>Enabling all children, young people and adults to maximize their capabilities and have control over their lives</li> </ul>	,		
	<ul> <li>Establishing partnerships with other key local "anchor institutions" including universities, schools and businesses</li> </ul>	<b>V</b>		





### Ensuring delivery of our the strategy – conditions for success

#### **Culture & Commitment**

- All ICS partners are committed to addressing the health inequalities gap for Nottingham & Nottinghamshire.
- All ICS Partners recognise the significant impact of wider determinants on health inequalities (80% of health outcomes) and commit to work together to implement system-wide actions.
- All strategies should consider health inequalities, driven through the Health in All Policies approach and Health & Wellbeing Boards.

#### **Commissioning Services of Health & Care Services**

- The impact on health inequalities is set out prior to any changes in the commissioning or provision of services.
- Commissioning processes reviewed to ensure any unintended structural racism or bias is addressed.
- Strengthened engagement with communities who need most support, working with ICPs and neighbourhoods to deepen partnerships with community and voluntary sector.
- Services, and recovery actions are accessible for all, particularly those at risk of exclusion because of personal, economic or social factors.
- Where there is any flexibility, health and care services should always be allocated based on healthcare need, striving in particular for equity of access.
- Allocation of resources recognise targeted funding for health inequalities.

#### Governance

- All ICS partners have a named executive board member responsible for tackling inequalities in place
- ICS Prevention & Inequalities Board, supported by System Executive lead for Health Inequalities.

#### Implementation Plan

The strategy will be supported by an implementation plan. It is important that the plan:

- Captures the priorities and necessary actions as a result of COVID-19.
   This will require the system to fully assess and understand the impact at a local level. Work is underway across the system with targeted Population Health Management work, a wider impact assessment through the Local Resilience Forum and review of health & care data. Appendix 1 outlines a health inequalities framework to consistently review the local analysis and use this to inform commissioning and service priorities.
- Is appropriately resourced.
- Supported and aligned plans across ICS constituent organisations, ICPs and neighbourhoods (PCNs). See page 15.

#### Robust approach to monitoring and evaluation

- The system's monitoring and evaluation approach will support all system partners (commissioners, providers and ICPs) to consistently evaluate system change and transformation initiatives/interventions.
- This will be achieved through an agreed set of measures (service delivery, staff, patient/citizen, quality/patient safety etc) that align to the ICS System Outcomes Framework (see Appendix 2 & 3) and therefore delivery of the system's five-year strategic plan overall.
- Health and care data systems will collect information on risk factors and protected characteristics including ethnicity, to underpin our understanding and response to health inequalities.






ICS constituent organisations, ICPs and PCNs develop health inequality

### Schematic to show relationship between system level health inequalities strategy and health inequalities action plan

members for addressing health inequalities and the wider implementation plans for health & care services, lifestyle factors and living & determinants of health working conditions - aligned to the ICS Health Inequalities Strategy Integrated Care System **Health & Care Services Lifestyle Factors** Living & Working Conditions Nottinghamshire CC Nottingham CC Nottingham and Nottinghamshire Integrated Care N&N CCG System NUH SFH Implementation **Health Inequalities Strategy** NHC City Care 2020-2024 Mid Notts ICP City ICP South Notts ICP Nottingham & Nottinghamshire ICS = System's Phase 3 response to COVID for addressina ineaualities (C) (EMHSNuttrigham Plans iterated based on ongoing monitoring and evaluation Set of Health Inequalities metrics aligned to System Outcomes Systems and processes established for monitoring Health Inequalities metrics and Framework established to monitor progress of strategy evaluating health inequality implementation plan delivery





An over-arching framework for the ICS and its constituent



# **Appendix 1**



# A framework for assessing the impact on health inequalities as a result of COVID-19



This framework outlines a population health approach for assessing the impact of COVID-19 on health inequalities and prioritising where system and/or organisational actions are needed to address the worsening or developing health inequalities. The framework has been developed by the Provider Public Health Network.

#### Assess the impact on health inequalities **Prioritise Nottingham & Nottinghamshire ICS Framework** Principles for prioritising where action is needed (organisation and/or system) Mechanisms for worsening or developing health inequalities: The **impact on health inequalities** among patients should be set out prior to any changes in the commissioning or provision of Direct COVID health or social care • Disproportionally higher infection in Services, and recovery actions, should be made accessible for **Develop Metrics /** more deprived areas all, particularly those at risk of exclusion because of personal, • Disproportionate long-term impact in Indicators economic or social factors survivors At risk / target patient cohorts Where there is any flexibility, health and care services should **Indirect: Health & Care Services** always be allocated based on healthcare need, striving in • Services reduced or stopped as a particular for equity of access. result of COVID response Model local Access: Wider determinants of health should be addressed at a placesituation - Change in access based level and harness available community assets - Fear of accessing health/care **Matrix of Evidence** services Health and care staff should be valued and supported to Assessment of risk - Ability to access e.g. digital, virtual maintain wellbeing and so deliver high quality patient care in all factors/impacts settings across the at **Indirect: Wider Determinants** risk/target patient Reduced agency (e.g. housing, social) cohorts and voluntary sector in some Local impact assessment and communities • Unemployment / economic downturn principles inform key priority • Education and school closures actions for system Mental Health (virus & lockdown)





# **Appendix 2**



### Metrics for our health & care services action plans



_		Metric		ICS 5 Year	Plan Metric	
Area	for action			Headline	Programme	Inequalities 'lens'
1	Protect the most vulnerable from COVID-19	No. of people identified as clinically extremely vulnerable to COVID-19 infection - health and care workforce population and total population	Input			
	COAID-13	Sickness absence rate	Output	✓		
		GP consultation rates	Output			
		GP referrals for first outpatient appointment	Output			
		Consultant-led first outpatient attendances (across acute and MH) and DNA rates	Output			
		Number of incomplete RTT pathways at the end of the month	Output	✓		
2	Restore health and care services	Total elective spells (day case and ordinary)	Output			Analyse by:
	inclusively	A&E activity	Output			-DAME Develotion
		Non-elective admissions - Same Day Emergency Care / LoS 7+ / LoS21+	Output	✓		BAME Population     Disadvantaged
		Referral rates for 2ww cancer diagnosis	Output			Communities
		Cancer staging at first diagnosis	Output	✓		Vulnerable Groups
		Admission rates for heart attacks and strokes	Output			Frailty and Older People     Mental Health &
		111 access rates - online and telephone	Output			Learning Disabilities
		GP total triage rates - online and telephone	Output			
3	Digitally enabled care which increases inclusion	GP consultation rates - video/telephone/face-2-face	Output			and
		Digitally enabled mental health therapy rates incl. DNAs	Output			•PCN
		Consultant-led first outpatient rates - telephone/video/face-2-face incl. DNAs	Output	✓		•ICP
		Flu vaccine coverage - health and care workforce population and total population	Output			•ICS
		Children and young people immunisation programme	Output			
4	Accelerate preventative programmes	Number of people supported through the NHS Diabetes Prevention Programme	Output	✓		
	F0	Proportion of people on with a learning disability on GP register receiving an annual health check	Output	✓		
		Percentage of women placed on a continuity of care pathway at booking appointment	Output		✓	
		Number of people accessing IAPT services	Output	✓		
5	Particularly support those who suffer mental ill-health	Number of children and young people accessing NHS funded mental health services	Output	✓		
		Mental health crisis activity	Output		✓	



### Metrics for our lifestyle factors action plans



			Measure	ICS 5 Year Plan Metric		
Area	for action	Metric		Headline	Programme	Inequalities 'lens'
		Admission episodes for alcohol-related conditions	Outcome	-	-	
		Attendance at A&E for alcohol-related conditions	Outcome	-	-	
		Average length of stay for alcohol-related conditions	Outcome	-	-	
1	Alcohol	Number/proportion of (appropriate) people given intervention advice	Output	-	-	
		Number of comprehensive physical and mental assessments provided by Alcohol Care Team	Output	-	-	
		Number of brief advice interventions provided by Alcohol Care Team	Output	-	-	
		Number/proportion of affected people (appropriately) referred to specialist services / alcohol support programme	Output	-	-	
		Prevalence of current smokers	Outcome	-	-	
		Proportion of patients with smoking status recorded in secondary care	Output	-	-	Analyse by:
	Smoking - general	Proportion of smokers offered support and treatment from GP within preceding 12 months	Output	-	-	
		Proportion of smokers who receive smoking cessation support in hospital/achieve temporary abstinence	Output	✓	-	BAME Population     Disadvantaged
2		Proportion of smokers who receive smoking cessation support from community service	Output	-	-	Communities
		Proportion of pregnant women quit smoking at 4 weeks (of those engaged in programme)	Outcome	-	✓	Vulnerable Groups
	Smoking - during pregnancy	Proportion of pregnant women smoking at delivery	Outcome	-	-	Frailty and Older People     Mental Health &
		Proportion of pregnant women smoking at booking	Input	-	✓	Learning Disabilities
		Proportion attending 1st tobacco addiction appointment	Output	-	✓	
		Proportion taking up full intervention	Output	-	✓	and
		Reception: Prevalence of overweight (including obesity)	Outcome	-	-	•PCN
		Year 6: Prevalence of overweight (including obesity)	Outcome	-	-	•ICP
3	Diet and physical activity	Percentage of physically active children and young people	Outcome	-	-	•ICS
3	Diet and physical activity	Proportion of population meeting the recommended '5-a-day' on a usual day (adults)	Outcome	-	-	
		Percentage of adults (aged 18+) classified as overweight or obese	Outcome	-	-	
		Percentage of physically active adults	Outcome	-	-	
		Percentage of children achieving the expected level in personal-social skills at 2-2.5 years	Outcome	-	-	
		Percentage of children achieving the expected level in communication skills at 2-2.5 years	Outcome	-	-	
4	Children and Young People	Hospital admissions caused by unintentional and deliberate injuries in children (aged 0-4 years)	Outcome	-	-	
		Hospital admissions caused by unintentional and deliberate injuries in children (aged 15-24 years)	Outcome	-	-	
		Percentage of looked after children whose emotional wellbeing is a cause for concern	Outcome	-	-	



## Metrics for our living & working condition action plans



	. f	Metric		ICS 5 Year Plan Metric		Inequalities 'lens'
Area	for action			Headline	Programme	mequalities lens
		Violent crime - violence offences per 1,000 population	Outcome	-	-	
		The rate of compliants about noise	Outcome	-	-	
1	Environment	The percentage of the population exposed to road, rail and air transport noise of 65dB(A) or more, during the daytime	Outcome	-	-	
		The percentage of the population exposed to road, rail and air transport noise of 65dB(A) or more, during the night-time	Outcome	-	-	
		Utilisation of outdoor space for exercise/health reasons	Outcome	-	-	Analyse by:
		16-17 year olds not in education, emplyment or training (NEET) or whose activity is not known	Outcome	-	-	BAME Population
		Gap in the employment rate between those with a long-term health condition and the overall employment rate	Outcome	-	-	Disadvantaged
2	Economy / Employment	Gap in the employment rate between those with a learning disability and the overall employment rate	Outcome	-	-	Communities  •Vulnerable Groups
		Gap in the employment rate for those in contact with secondary mental health services and the overall employment rate	Outcome			•Frailty and Older People
		Percentage of people aged 16-64 in emplyment	Outcome	-	-	•Mental Health &
		Adults with a learning disability who live in stable and appropriate accomodation	Outcome	-	-	Learning Disabilities
3	Housing	Fuel poverty	Outcome	-	-	and
		Social isolation:percentage of adult social care users who have as much social contact as the would like (18+yrs)	Outcome	-	-	
		Percentage of children achieving a good level of development at the end of Reception	Outcome	-	-	•PCN
		Percentage of children achieving the expected level in the phonics screening check in Year 1	Outcome	-	-	•ICP •ICS
4	Education / Life Learning	Percentage of children achieving at least the expected level of development in communication, language and literacy skills at the end of Reception	Outcome	-	-	
		Percentage of children achieving at least the expected level of development in communication and literacy skills at the end of Reception	Outcome	-	-	
		Pupil absence	Outcome	-	-	





# **Appendix 3**





### The ICS Outcomes Framework

#### **System Level Outcomes Framework**

Our vision for the ICS is ambitious: Across Nottingham and Nottinghamshire, we seek to both increase the duration of people's lives and to improve those additional years, allowing people to live longer, happier, healthier and more independently into their old age.

To provide a clear view of our success as an Integrated Care System and to act as a foundation for population health and population health management, we have developed a system level outcomes framework.

Our System Level Outcomes Framework sets out the outcomes the whole ICS will work together to achieve and supports strategic planning by ensuring system improvement priorities and investment enable achievement of the outcomes.

Through this framework we will show:

- How outcomes for citizens are being achieved across the system including how health inequalities are being reduced across the population;
- Focus plans and inform priorities through clearly articulated measures; and
- Support organisations to work as one health and social care system to deliver impact and continually improve.

#### **System Level Outcomes Framework Design**

Our ICS System Level Outcomes Framework is based on the triple aim (improved health and wellbeing, transformed quality of care, and sustainable resources) and the priorities within the Health and Wellbeing Board Strategies. The Health and Wellbeing Board strategies are informed by the needs of our population and have undergone consultation and engagement with local health and social care stakeholders and the public.

Domain	3 domains High level grouping or classification based on the triple aim:				
	Health and Wellbeing	The impact of health and care services on the health of our population			
	Independence, care, quality	The overall quality of care and life our service users are able to have and their experiences of our health and care services			
	Effective resource utilisation	The state of our health and care infrastructure and its ability to deliver quality care and improve health and wellbeing long term			
Ambition	10 ambitions				
Ambition	High level aspiring ambitions for our Nottingham and Nottinghamshire population mapped against the 3 domains				
Outcome	28 outcomes System level outcomes and results our health and care system will aim to achieve to deliver our ambitions				
Measure	Indicators to demonstrate	progress towards or achievement (or not) of our outcomes			

The tables on the following pages set out how our Health Inequalities measures described in Appendix 2 map across into out System Level Outcomes

Framework Domains, Ambitions and Outcomes







### The ICS Outcomes Framework: Health and Wellbeing

Ambitions	System Level Outcomes	Measures
Our people live longer, healthier lives	Increase in life expectancy	
	Increase in healthy life expectancy	<ul> <li>Violent crime – violence offences per 1,000 population</li> <li>The rates of complaints about noise</li> <li>The percentage of the population exposed to road, rail and air transport noise of 65dB(A) or more, during the daytime</li> <li>The percentage of the population exposed to road, rail and air transport noise of 65dB(A) or more, during the night-time</li> <li>Utilisation of outdoor space for exercise/health reasons</li> <li>16-17 year olds not in education, employment or training (NEET) or whose activity is not known</li> <li>Gap in the employment rate between those with a learning disability and the overall employment rate</li> <li>Gap in the employment rate for those in contact with secondary mental health services and the overall employment rate</li> <li>Percentage of people aged 16-64 in employment</li> <li>Adults with a learning disability who live in stale and appropriate accommodation</li> <li>Fuel poverty</li> <li>Social isolation: Percentage of adult social care users who have as much social contact as they would like (18+)</li> </ul>
	Increase in life expectancy at birth in lower deprivation quintiles	
Our children have a good start in life	Reduction in infant mortality	Children and young people immunisation programme
	Increase in school readiness	<ul> <li>Percentage of children achieving the expected level in personal-social skills at 2-2.5 years, Percentage of children achieving the expected level in communication skills at 2-2.5 years</li> <li>Percentage of children achieving a good level of development at the end of Reception, Percentage of children achieving the expected level in the phonics screening check in Year 1, Percentage of children achieving at least the expected level of development in communication, language and literacy skills at the end of Reception, Percentage of children achieving at least the expected level development and communication and literacy skills at the end of Reception</li> <li>Pupil absence</li> </ul>
	Reduction in smoking prevalence at time of delivery	<ul> <li>Proportion of pregnant women quit smoking at 4 weeks (of those engaged in programme), proportion of pregnant women smoking at delivery, proportion of pregnant women smoking at booking, proportion attending 1st tobacco addiction appointment, Proportion taking up full intervention</li> </ul>





### The ICS Outcomes Framework: Health and Wellbeing

Ambitions	System Level Outcomes	Measures
The property of the second	Reduction in illness and disease prevalence	<ul> <li>Flu vaccine coverage – health and care workforce population and total population</li> <li>Reception prevalence of overweight (including obesity), Year 6 prevalence of overweight (including obesity), percentage of physically active children and young people, proportion of population meeting the recommended '5-a-day' on a usual day (adults)</li> <li>Percentage of adults (aged 18+) classified as overweight or obese</li> </ul>
	Narrow the gap in the onset of multiple morbidities between the poorest and wealthiest sections of the population	<ul> <li>Smoking: prevalence of current smokers, proportion of smokers with smoking status recorded in secondary care, proportion of smokers offered support and treatment from GP within preceding 12 months, proportion who receive smoking cessation support in hospital/achieve temporary abstinence, proportion who receive support from community service</li> <li>Alcohol: admission episodes for alcohol related conditions, attendance at A&amp;E for alcohol-related conditions, av. Length of stay for alcohol-related conditions, no./proportion of people given intervention advice, no. of comprehensive physical and mental assessments provided y Alcohol Care Team, no./proportion of affected people referred to specialist services/alcohol support programme</li> </ul>
	Increase the number of people who have the support to self-care and self-manage and improve their health and wellbeing	<ul> <li>Number of people supported through the NHS Diabetes Prevention Programme</li> <li>Parentage of looked after children whose emotional wellbeing is a cause for concern</li> </ul>
Our people will enjoy healthy and independent	Reduction in premature mortality	• No. of people identified as clinically extremely vulnerable to COVID-19 infection in health and care workforce and total population
ageing at home or in their communities for longer	Reduction in potential years of life lost	
	Increase in early identification and early diagnosis	





### The ICS Outcomes Framework: Independence, Care and Quality

Ambitions	System Level Outcomes	Measures
Our people will have equitable access to the right care at the right time in the right place	Reduction in avoidable and unplanned admissions to hospital and care homes	<ul> <li>A&amp;E activity</li> <li>NEL admissions – SDEC / LoS 7+ / LoS 21+</li> <li>111 access rates – online and telephone</li> <li>Hospital admissions caused by unintentional and deliberate injuries in children (aged 0-4 years)</li> <li>Hospital admissions caused by unintentional and deliberate injuries in children (aged 15-24 years)</li> </ul>
	Increase in appropriate access to primary and community based health and care services	<ul> <li>GP consultation rates</li> <li>Admission rates for heart attacks and strokes</li> <li>Number of people accessing IAPT services</li> <li>Number of children and young people accessing NHS funded mental health services</li> <li>Mental health crisis activity</li> </ul>
	Increase in the number of people being cared for in an appropriate care settings	<ul> <li>GP referrals for first outpatient appointments</li> <li>Consultant-led first outpatient attendances (across acute and MH) and DNA rates</li> <li>Number of incomplete RTT pathways at the end of the month</li> <li>Total elective spells (day case and ordinary)</li> <li>Referral rates for 2ww cancer diagnosis</li> <li>GP total triage rates – online and telephone</li> <li>GP consultation rates – video/telephone/face-2-face</li> <li>Digitally enabled mental health therapy rates incl. DNAs</li> <li>Consultant-led first outpatient rates – telephone/video/face-2-face incl. DNAs</li> </ul>
Our services meet the needs of our people in a positive way	Increase in the proportion of people reporting high satisfaction with the services they receive	
	Increase in the proportion of people reporting their needs are met	<ul> <li>Proportion of people with a learning disability on GP register receiving an annual health check</li> <li>Percentage of women placed on a continuity of carer pathway at booking appointment</li> </ul>
	Increase in the number of people that report having choice, control and dignity over their care and support	
Our people with care and support needs and their carers have good quality	Increase in quality of life for people with care needs	
of life	Increase in appropriate and effective care for people who coming to an end of their lives	





### The ICS Outcomes Framework: Resource Utilisation

Ambitions	System Level Outcomes	Measures
Our system is in financial balance and	Financial control total achieved	
achieves maximum benefit against investment	Transformation target delivered	
Our system has a sustainable infrastructure	Increase in the total use and appropriate utilisation of our estate	
	Alignment of capital spending for new and pre- existing estate proposal with clinical and service improvement objectives	
	Increase in collaborative data and information systems	
Our teams work in a positive, supportive environment and have the skills, confidence and resources to deliver	Sustainable teams with skill mix designed around our population and mechanisms to deploy them flexibly to respond to care & support needs	Health and care staff sickness absence rates due to COVID-19
high quality care and support to our population	Increase in skills, knowledge and confidence to take every opportunity to support people to self-care and take a flexible, holistic approach to people's needs with a strong focus on prevention and personalised care	
	Increase in the number of people reporting a positive and rewarding experience working and training in the Nottinghamshire health and care system	

